## **SIEMENS**

Data sheet 3RW30 46-1BB14

SIRIUS soft starter S3 80 A, 45 kW/400 V, 40  $^{\circ}$ C 200-480 V AC, 110-230 V AC/DC Screw terminals



General technical data			
Product brand name		SIRIUS	
Product feature			
<ul> <li>integrated bypass contact system</li> </ul>		Yes	
<ul><li>Thyristors</li></ul>		Yes	
Product function			
<ul> <li>Intrinsic device protection</li> </ul>		No	
<ul> <li>motor overload protection</li> </ul>		No	
<ul> <li>Evaluation of thermistor motor protection</li> </ul>		No	
External reset		No	
<ul> <li>Adjustable current limitation</li> </ul>		No	
• inside-delta circuit		No	
Product component Motor brake output		No	
Insulation voltage rated value	V	600	
Degree of pollution		3, acc. to IEC 60947-4-2	
Reference code acc. to DIN EN 61346-2		Q	
Reference code acc. to DIN 40719 extended		G	
according to IEC 204-2 acc. to IEC 750			

Power Electronics				
Product designation		Soft starter		
Operating current				
• at 40 °C rated value	Α	80		
• at 50 °C rated value	Α	73		
• at 60 °C rated value	Α	66		
Mechanical power output for three-phase motors				
• at 230 V				
— at standard circuit at 40 °C rated value	W	22 000		
● at 400 V				
— at standard circuit at 40 °C rated value	W	45 000		
Yielded mechanical performance [hp] for three-phase AC motor at 200/208 V at standard circuit at 50 °C rated value	hp	20		
Operating frequency rated value	Hz	50 60		
Relative negative tolerance of the operating frequency	%	-10		
Relative positive tolerance of the operating frequency	%	10		
Operating voltage at standard circuit rated value	V	200 480		
Relative negative tolerance of the operating voltage at standard circuit	%	-15		
Relative positive tolerance of the operating voltage at standard circuit	%	10		
Minimum load [%]	%	10		
Continuous operating current [% of le] at 40 °C	%	115		
Power loss [W] at operating current at 40 °C during operation typical	W	12		
Control electronics				
Type of voltage of the control supply voltage		AC/DC		
Control supply voltage frequency 1 rated value	Hz	50		
Control supply voltage frequency 2 rated value	Hz	60		
Relative negative tolerance of the control supply voltage frequency	%	-10		
Relative positive tolerance of the control supply voltage frequency	%	10		
Control supply voltage 1 at AC at 50 Hz	V	110 230		
Control supply voltage 1 at AC at 60 Hz	V	110 230		
Relative negative tolerance of the control supply voltage at AC at 50 Hz	%	-15		
Relative positive tolerance of the control supply voltage at AC at 50 Hz	%	10		
Relative negative tolerance of the control supply voltage at AC at 60 Hz	%	-15		

Relative positive tolerance of the control supply voltage at AC at 60 Hz	%	10
Control supply voltage 1 at DC	V	110 230
Relative negative tolerance of the control supply voltage at DC	%	-15
Relative positive tolerance of the control supply voltage at DC	%	10
Display version for fault signal		red

Mechanical data			
Size of engine control device		S3	
Width	mm	70	
(height)	mm	170	
Depth	mm	190	
(mounting type)		screw and snap-on mounting	
(mounting position)		With vertical mounting surface +/-10° rotatable, with vertical mounting surface +/- 10° tiltable to the front and back	
Required spacing with side-by-side mounting			
• upwards	mm	60	
• at the side	mm	30	
<ul><li>downwards</li></ul>	mm	40	
Wire length maximum	m	300	
Number of poles for main current circuit		3	

Connections/Terminals				
Type of electrical connection				
• for main current circuit	screw-type terminals			
<ul> <li>for auxiliary and control current circuit</li> </ul>	screw-type terminals			
Number of NC contacts for auxiliary contacts	0			
Number of NO contacts for auxiliary contacts	1			
Number of CO contacts for auxiliary contacts	0			
Type of connectable conductor cross-sections for				
main contacts for box terminal using the front				
clamping point				
• solid	2x (2.5 16 mm²)			
<ul><li>finely stranded with core end processing</li></ul>	2.5 35 mm²			
• stranded	4 70 mm²			
Type of connectable conductor cross-sections for				
main contacts for box terminal using the back				
clamping point				
• solid	2x (2.5 16 mm²)			
<ul> <li>finely stranded with core end processing</li> </ul>	2.5 50 mm²			
• stranded	10 70 mm²			

Type of connectable conductor cross-sections for	
main contacts for box terminal using both clamping	
points	
• solid	2x (2.5 16 mm²)
<ul> <li>finely stranded with core end processing</li> </ul>	2x (2.5 35 mm²)
• stranded	2x (10 50 mm²)
Type of connectable conductor cross-sections at	
AWG conductors for main contacts for box terminal	
<ul> <li>using the back clamping point</li> </ul>	10 2/0
<ul> <li>using the front clamping point</li> </ul>	10 2/0
<ul><li>using both clamping points</li></ul>	2x (10 1/0)
Type of connectable conductor cross-sections for	
DIN cable lug for main contacts	
finely stranded	2 x (10 50 mm²)
• stranded	2x (10 70 mm²)
Type of connectable conductor cross-sections for	
auxiliary contacts	
• solid	2x (0.5 2.5 mm²)
• finely stranded with core end processing	2x (0.5 1.5 mm²)
Type of connectable conductor cross-sections at	
AWG conductors	
• for main contacts	2x (7 1/0)
for auxiliary contacts	2x (20 14)

Ambient conditions			
Installation altitude at height above sea level	m	5 000	
Environmental category			
<ul> <li>during transport acc. to IEC 60721</li> </ul>		2K2, 2C1, 2S1, 2M2 (max. fall height 0.3 m)	
● during storage acc. to IEC 60721		1K6 (only occasional condensation), 1C2 (no salt mist), 1S2 (sand must not get inside the devices), 1M4	
<ul> <li>during operation acc. to IEC 60721</li> </ul>		3K6 (no formation of ice, no condensation), 3C3 (no salt mist), 3S2 (sand must not get into the devices), 3M6	
Ambient temperature			
<ul> <li>during operation</li> </ul>	°C	-25 +60	
during storage	°C	-40 +80	
(derating temperature)	°C	40	
Protection class IP		IP00	

## Certificates/approvals

## **General Product Approval EMC Declaration of** Conformity













Declaration of Conformity	Test Certificates		other		Railway
Miscellaneous	Type Test Certificates/Test Report	Special Test Certificate	Miscellaneous	Confirmation	Vibration and Shock

UL/CSA ratings				
Yielded mechanical performance [hp] for three-phase				
AC motor				
● at 220/230 V				
<ul> <li>at standard circuit at 50 °C rated value</li> </ul>	hp	25		
● at 460/480 V				
— at standard circuit at 50 °C rated value	hp	50		
Contact rating of auxiliary contacts according to UL		B300 / R300		

## Further information

Simulation Tool for Soft Starters (STS)

https://support.industry.siemens.com/cs/ww/en/view/101494917

Information- and Downloadcenter (Catalogs, Brochures,...)

http://www.siemens.com/industrial-controls/catalogs

Industry Mall (Online ordering system)

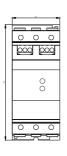
https://mall.industry.siemens.com/mall/en/en/Catalog/product?mlfb=3RW3046-1BB14

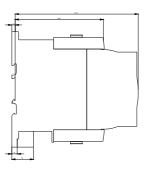
Cax online generator


http://support.automation.siemens.com/WW/CAXorder/default.aspx?lang=en&mlfb=3RW3046-1BB14

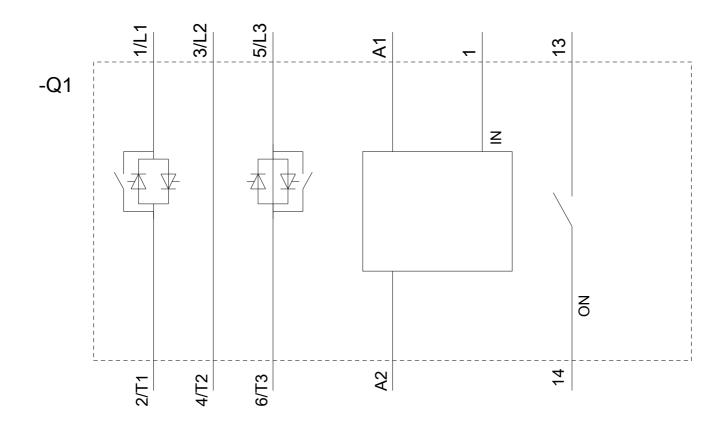
Service&Support (Manuals, Certificates, Characteristics, FAQs,...) https://support.industry.siemens.com/cs/ww/en/ps/3RW3046-1BB14

Image database (product images, 2D dimension drawings, 3D models, device circuit diagrams, EPLAN macros, ...) http://www.automation.siemens.com/bilddb/cax\_de.aspx?mlfb=3RW3046-1BB14&lang=en









**last modified:** 07/23/2019